Slammers FC HB B98

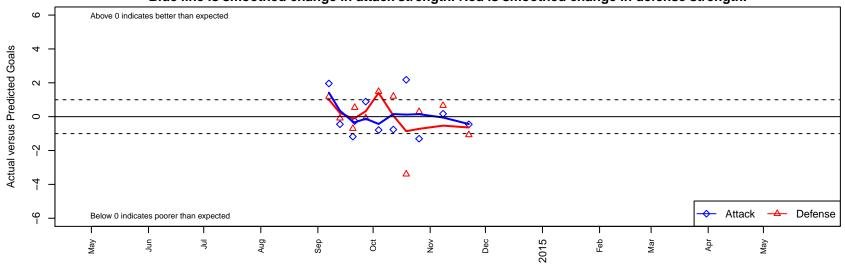
, CAS
B98 total strength=1424
attack=10.81 defense=7.01
fall league = SCDL FI1 U16
notes= Lack 2014

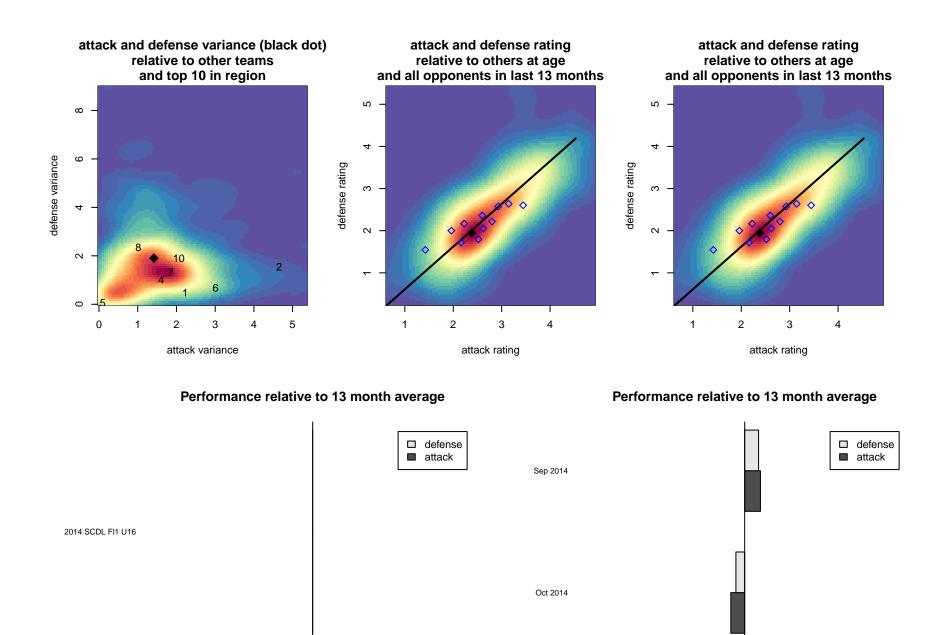
alt names used: CDA Slammers FC – HB B98 Lack Venues played: 2014 SCDL FI1 U16

Slammers FC HB B98

Dots are actual minus expected GF (blue circles) and GA (red triangles).

Blue line is smoothed change in attack strength. Red is smoothed change in defense strength.

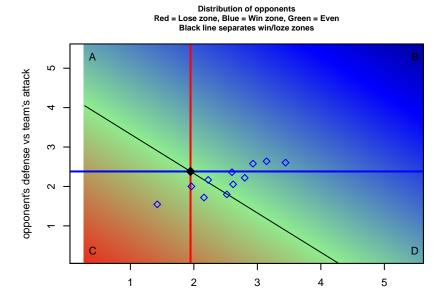




T

average number of goals per game relative to expected

average number of goals per game relative to expected



opponent's attack vs team's defense olot. A=Neither has attack advantage, B=Opponent has both attack and defense advantage, C=Opponent has both attack and defense disadvantage, D=Both have

date	home		away		venue	pred.home	pred.away
2014–11–22	Cypress FC Black B98	3	Slammers FC HB B98	1	2014 SCDL FI1 U16	1.93	1.45
2014-11-08	Slammers FC HB B98	2	TVSA Hawks Academy B98	1	2014 SCDL FI1 U16	1.83	1.65
2014-10-26	FC Los Angeles Black B98	1	Slammers FC HB B98	0	2014 SCDL FI1 U16	1.29	1.30
2014-10-19	Slammers FC HB B98	3	Pateadores MV B98	6	2014 SCDL FI1 U16	0.82	2.60
2014-10-12	Slammers FC HB B98	0	West Coast FC B98	2	2014 SCDL FI1 U16	0.76	3.20
2014-10-04	Slammers FC HB B98	0	Strikers FC Irvine B98	3	2014 SCDL FI1 U16	0.79	4.48
2014-09-27	Crescenta Valley SC B98	2	Slammers FC HB B98	2	2014 SCDL FI1 U16	1.92	1.11
2014-09-21	Real So Cal White B98	0	Slammers FC HB B98	2	2014 SCDL FI1 U16	0.54	2.26
2014-09-20	Pacific Coast SC White B98	3	Slammers FC HB B98	0	2014 SCDL FI1 U16	2.29	1.18
2014-09-13	Slammers FC HB B98	1	Pateadores LA Blue B98	1	2014 SCDL FI1 U16	1.45	0.91
2014-09-07	Manhattan Beach Sand and Surf Black B98	0	Slammers FC HB B98	4	2014 SCDL FI1 U16	1.19	2.04